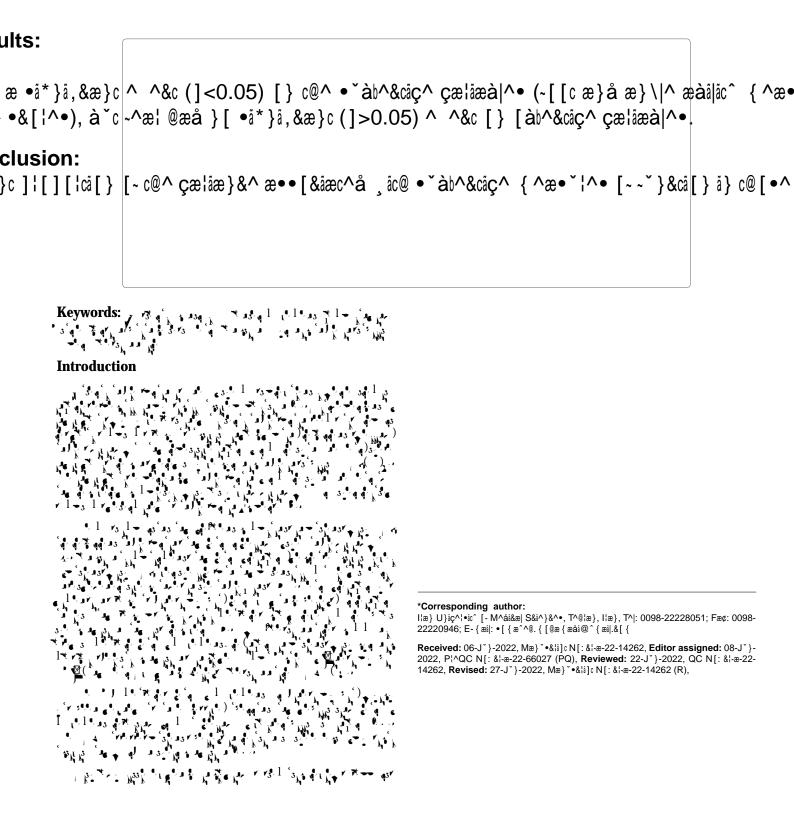

Fear Effects on Subjective and Objective Measures of Function in Chronic



Page 2 of 6




Page 3 of 6




Page 4 of 6

Measures of function	Healthy (Mean ± SD)	Coper (Mean ± SD)	CAI (Mean ± SD)	p-value
	0.12 (0.053)	0.18 (0.03)	0.24 (0.15)	0.03
	1.44 (1.69)	0.95 (0.51)	1.72 (0.59)	0.04
A}c SEBT (& {)	82.00 (7.20)	79.76 (8.93)	74.19 (10.20)	0.008
PM SEBT (& {)	86.14 (12.56)	83.23 (14.08)	81.43 (12.86)	0.45
PL SEBT (& {)	77.54 (7.69)	73.79 (9.48)	73.72 (10.36)	0.25
FAAM	111.20 (3.93)	72.44 (15.06)	10.68 (9.08)	0.01
FAOS	152.92 (12.42)	69.88 (29.83)	16.60 (8.79)	0.01



Page 5 of 6



Page 6 of 6

æ}å H^æ|c@^ C[}c![|•: A C[}c![||^å C![••-•^&ci[}æ| Scčå^. Gæic & P[•cč¦^ 79: 183-188.

14. Si {]•[} JD, Sc^, ælc EM, Mæ&iæ• EM, C@æ}å^l H, K}i*@c AC (2019) , ic@ &@|[}i& æ}\|^ i}•cæài|ic^ ^¢@iàic å^}æ{i&][•c`'|æ| •cæài|ic^ å^,&ic• æ}å

37: 210-219.

- 15. Yi\•c¦[{ EA, Tij|{æ} MD, K|j}^ KJ, B[i•æ PA (2006) Di ^!^}&^• i} D^}æ{i& P[•c*iæ| Scæàijic^ D*ii}* Læ}âi}*. C|i} J S][ic M^å 16: 311-315.

16. Gliàà |^ PA, H^lc^| J, P|i•\^ P (2012) U•i}* c@^ Scæl E¢&`l•i[} Bæ|æ}&^ T^•c

- c[æ••^•• å^}æ{å&][•c˜'æ|-&[}c![| å^,&io æ}å [čc&[{^• i} | [_^\ ^cc(^{i} * . J Ac®| T!æi} 47: 339-357.
- 17. H^{*}ààæ¦å-T^{*}¦}^¦ T, T^{*}}^¦ MJ (2015) $\label{eq:scalar} Sc^*a^{c\bullet} Yic@\ C@{[}i&A^{A}|^{I} ecceaia/ic^{-}JAc@{I}^{c@} Jac0 T_{c}^{c} 50:742-747.$
- 18. Mæ:æ@^li M, N^*æ@àæ} H, S[@æ}i SM, Tæ*@i:æå^@ F, F^i:i A, ^c æl. (2010) R^liæèàilicˆæ}å çæliååcˆ [-c@^ P^l•iæ} ç^l•i[} [-F[[cæ}å A}\\^ AàilicˆM^æ•`i^ (FAAM) c[{^æ•`i^_;^}&ci[}æ! li {iæcci[}• i}]æci^}c• ,ic@ -[[cæ}å æ}\\^ . O•c^[ælc@| Cælci| 18: 755-759.
- 19. Ν^*æθàæ} Η, Sælæçæci Μ, S[@æ}i SM, A•\æli Μ, Fæ}iæ} Η, ^cæl. (2010) R^læàilic^æ}åçæliåic^[-c@^F[[cæ}åA}\\^Očc&[{^S&[!^:æçæliåæci[}•cčá^ . C|i} R@^~ {æc[|29:479-486.